

PUNE INSTITUTE OF BUSINESS MANAGEMENT (APPROVED BY AICTE AND AFFILIATED TO UNIVERSITY OF PUNE) GUT NO 605/1, LAVASA ROAD, MUKAIWADI, PIRNAGUT, PUNE-412115

Pibm

FEEDBACK ANALYSIS REPORT FOR MBA SEM 1 for BATCH 2015-17

INTRODUCTION

Student's feedback is taken for all batches at the end of the semester by the Batch-in-Charge to get a student perspective on the requirements in the class, subject and the curriculum in general as it helps the faculty to design their teaching methods in a way that can be more helpful and beneficial to students as well as it helps the organization to better plan the subjects offered, faculties to be allotted, add on trainings to be given besides getting their views on the different departments of the organization.

The students' feedback regarding faculties & subjects for MBA Batch 2015-17 (Semester 1) was taken at the end of the semester in Google Forms sent to students by the Batch-in-Charge.

The feedback form contained questions on the prime parameters that a student can identify with to evaluate the teaching of a subject like teaching pedagogy, interaction with students, content and examples as mentioned below:

- 1. Satisfaction with Teaching Pedagogy
- 2. Satisfaction with the clarity of speech of the faculty
- 3. Satisfaction on Concept Clarity
- 4. Satisfaction with sector examples and different company data aligned with concept
- 5. Satisfaction with faculty in solving student's queries
- 6. Satisfaction with faculty in controlling the class
- 7. Satisfaction with the session content

There was also the option of giving additional comments and suggestions if anyone wished.

The students had to mark the faculties on a scale of 5 for all the above mentioned parameters.

Pune Institute of Enginess Management

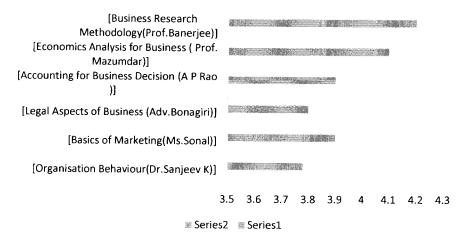
ANALYSIS AND INTERPRETATION

Based on the feedback obtained from students on the various parameters, following results were found

W OBSERVATIONS

 Students were averagely satisfied with the Teaching Pedagogy of faculties with an overall score of 3.94

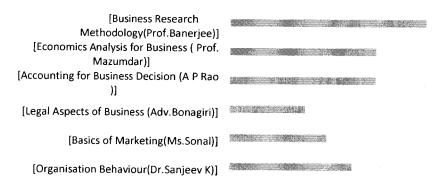
Training Pedagogy



• Satisfaction with speech clarity of faculties was also satisfactory with a score of 3.9

 \circ $\,$ Satisfaction with Concept Clarity was again average with 3.906 score.

Concept Clarity



3.3 3.4 3.5 3.6 3.7 3.8 3.9 4 4.1 4.2 4.3

Series2 Series1

• Satisfaction with sector examples and different company data aligned with concept was also average with a score of 3.86

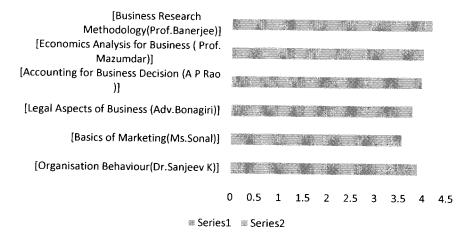
Director Pune Institute of Examples Hanagement Pirangut, Pune

Satisfaction with sector examples and different company data aligned with concept

[Business Research.	💓									
[Economics Analysis for Business (Prof										
[Accounting for Business Decision (A P										
[Legal Aspects of Business (Adv.Bonagiri)]										
[Basics of Marketing(Ms.Sonal)]										
[Organisation Behaviour(Dr.Sanjeev K)]										
	0	0.5	1	1.5	2	2.5	3	3.5	4	4.5
🏼 Serie	s1	🖩 Seri	es2							

- Students were also content with faculty solving student's queries with a score of 3.896
- Session content satisfaction was 3.898

Session Content



o Students also requested for more industry visits and corporate interactions.

INTERPRETATIONS

- Students were overall satisfied with the faculties, teaching pedagogy and session contents provided in class
- $\circ\quad$ More industry visits are required to be planned

CONCLUSION

Based on the students' feedback for different subjects it can be concluded that:

Girector Pune Institute of Pacianes Management Pirangui, Pusa

- Students are content with the faculties and teaching pattern of the institute but more attention should be given to subjects scoring low.
- Changes need to be made on the subjects where students expressed dissatisfaction in terms of faculty and content delivery.
- More Industry visits need to be incorporated in the program

Submitted by

H. Nangmansang Daniel Batch-In-Charge

Received and Reviewed by

9

Director

Director Pune Institute of 25, 1960, 1967 erroment Pirangel, Poiss